

INSTRUCTIONS FOR

INDUSTRIAL WORKSTATION 4 DRAWERS MODEL NO: AP990

Thank you for purchasing a Sealey product. Manufactured to a high standard, this product will, if used according to these instructions, and properly maintained, give you years of trouble free performance.

IMPORTANT: PLEASE READ THESE INSTRUCTIONS CAREFULLY. NOTE THE SAFE OPERATIONAL REQUIREMENTS, WARNINGS & CAUTIONS. USE THE PRODUCT CORRECTLY AND WITH CARE FOR THE PURPOSE FOR WHICH IT IS INTENDED. FAILURE TO DO SO MAY CAUSE DAMAGE AND/OR PERSONAL INJURY AND WILL INVALIDATE THE WARRANTY. KEEP THESE INSTRUCTIONS SAFE FOR FUTURE USE.





Refer to instructions

Wear protective Wear safe gloves footwear

1. SAFETY

1.1. GENERAL SAFETY


- □ WARNING! Ensure Health & Safety, local authority, and general workshop practice regulations are adhered to when using workbenches and associated workbench drawers.
- WARNING! Use the workbench on level and solid ground, preferably concrete. Avoid tarmacadam since the workbench may sink into the surface.
- ✓ Locate the workstation in a suitable working area.
- ✓ Keep the work area clean, uncluttered and ensure there is adequate lighting.
- \checkmark Keep the workstation clean and tidy in accordance with good workshop practice.
- \checkmark Keep children and unauthorised persons away from the working area.
- Take care when assembling of sharp edges
- DO NOT remove a fully loaded drawer.
- DO NOT use the workstation drawer for any purpose other than that for which it is designed.
- **x DO NOT** use the workstation out of doors.
- * DO NOT get the workstation drawers wet or use in damp or wet locations or areas where there is condensation.
- DO NOT clean the workstation drawers with any solvents which may damage the painted surfaces.
- Note: The assembly of this product to the will require assistance.

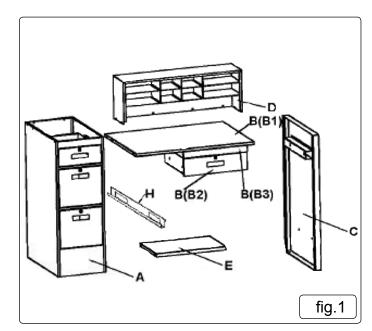
2. INTRODUCTION

Industrial four drawer workstation, ideal for site workers or line managers and supervisors. Lockable ball bearing slide drawers allow for paperwork, books, stationary, valuables or even tools to be stored safely and securely. Large flat work surface provides plenty of room to carry out day to day tasks. Four large and four small pigeon holes can be used for paperwork, stationary or as in and out trays, keeping the essentials on hand and in order. Lower shelf allows for items such as workwear to be stored and on hand. Supplied with two keys. Some assembly required.

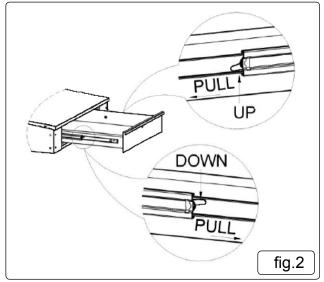
3. SPECIFICATION

70 x 220 x 90mm

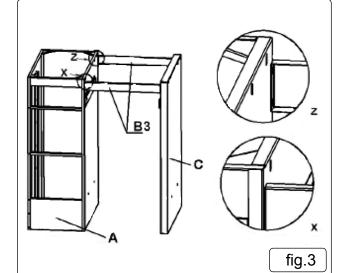


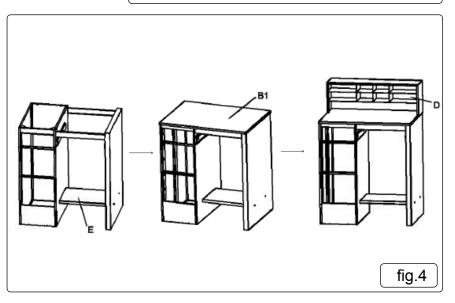


PARTS LIST			DESCRIPTION	Qty.
A	Drawer Cabinet (with	(with	Drawers	2
	3 Drawers)		Drawer	1
			Pedestal	1
В	Desk Top (with	B1	Desk Top Plate	1
	one drawer)	B2	Drawer	1
		B3	Support	2
С			Panel Leg Support	1
D			Desk Hood	1
E			Lower Self	1
F			Drawer Lock	4
G			Handles	4
н			Hanging folder brackets	4
*			Nuts/Bolts	22



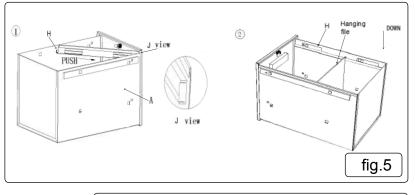
- 4.1. Take all the components out of the carton and compare to the parts list.
- 4.2. Pull out the drawers until the plastic latches are exposed.
- 4.3. Press the plastic latches of both sides at the same time fig.2, pull out the drawer.
- 4.4. Place part A, part B3 (Keep the folded edge inward) and part C as shown in fig.3. Then fix with bolts provided.





4.5. Place part E, part B1 and part D as shown in fig.4. Align bolt holes and fix with bolts provided.

4.6. Attach hanging bracket(H) as shown in fig.5 to the two larger draws.



4.7. Replace all four draws fig.6. Press the plastic latches of both sides at the same time fig.3, and push in the drawer.

Parts support is available for this product. To obtain a parts listing and/or diagram, please log on to www.sealey.co.uk, email sales@sealey.co.uk or telephone 01284 757500.

Environmental Protection

Recycle unwanted materials instead of disposing of them as waste. All tools, accessories and packaging should be sorted, taken to a recycling centre and disposed of in a manner which is compatible with the environment. When the product becomes completely unserviceable and requires disposal, drain off any fluids (if applicable) into approved containers and dispose of the product and the fluids according to local regulations.

NOTE: It is our policy to continually improve products and as such we reserve the right to alter data, specifications and component parts without prior notice. **IMPORTANT:** No liability is accepted for incorrect use of this product.

WARRANTY: Guarantee is 12 months from purchase date, proof of which will be required for any claim.



Sole UK Distributor, Sealey Group. Kempson Way, Suffolk Business Park, Bury St. Edmunds, Suffolk. IP32 7AR





sales@sealey.co.uk

© Jack Sealey Limited

Original Language Version

AP990 | Issue 2 23/03/17

email